


New Grant Program: Needed Inclusions

- Conversations about capacity and wheelhouses
 - WHO is already doing WHAT?
 - Need: firm understanding of sideboards
 - Do they have the capacity for additional work included in this grant?
- More conversations with those we hope to build relationships with, help support
 - "Nothing about us without us"

Research – What did we look at? Where?

- Government Alliance on Race and Equity (GARE) Toolkit (CoS adaptation)
- Rural Climate Dialogue
- Ford Foundation DEI Funder Guide
- USFS method developed by McDaniel, Adams, Charnley WA data reflected in Health Disparities Map





PIERCE COUNTY Rural Climate DIALOGUE



On June 9-13, 2021, a diverse group of Pierce County (WA) community members residents prioritized their recommendations taking action to address these

Research/Input: Internal/Local

HEAL Act

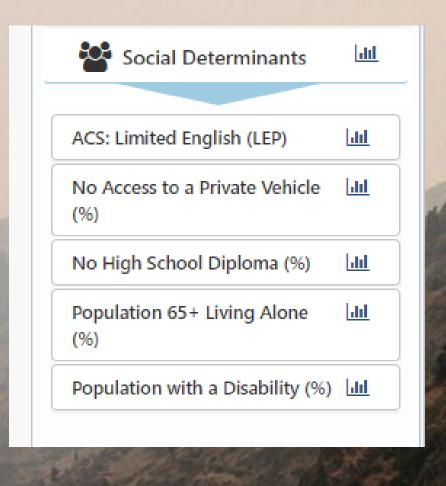
 WA Environmental Justice Task Force Recommendations

- DOH Health Disparities Map
- EJ Juarez, Carlos Lugo, Jessica Kimmick, Allen Lebovitz, Guy Gifford....and all of you!



Utilizing Data to Pinpoint Focus Areas



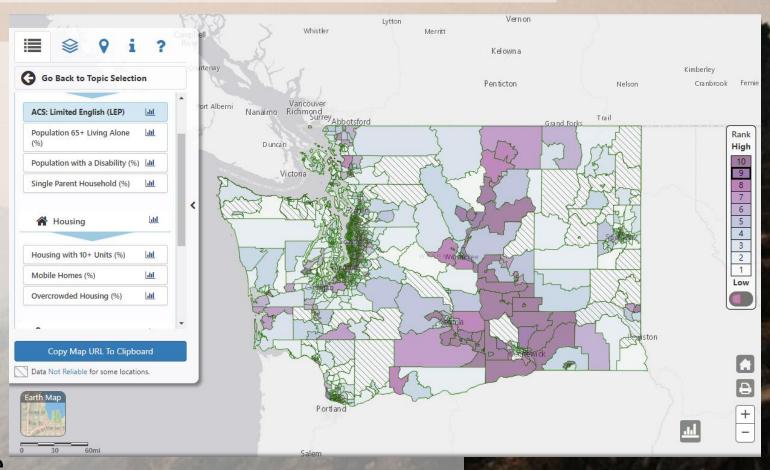




Utilizing Data to Pinpoint Focus Areas

Household:

- Limited English
- Population 65+ living alone
- Population with a Disability
- Housing
 - Housing with 10+ Units
 - Mobile Homes
 - Overcrowded Housing
- Socioeconomic
 - No Access to a Private Vehicle
 - Population Living in Poverty
 - Unemployed



Challenges with Data

Discrepancies
between total
numbers for same
tract

COLOR CODED KEY FOR DATA:

OVERCROWDED HOUSING

POPULATION 65 OR OLDER LIVING ALONE

LIVING IN POVERTY

POPULATION LIVING WITH A DISABILITY

PEOPLE OF COLOR

NO VEHICLE

MOBILE HOMES

LIMITED ENGLISH PROFICIENCY

			Total				
County Name	Census Tract	# Metric	Population	% Metric	Lower ME	Upper ME	IBL Rank
King	53033030202	371	732	50.68	29.48	71.89	9
King	53033030202	1427	7103	20.09	13.61	26.57	8
King	53033030202	1142	6660	17.15	11.16	23.13	10
King	53033030202	772	7102	10.9	7.7	14.1	4
King	53033030202	114	2583	4.41	1.79	7.04	6
King	53033030202	71	2702	2.63	2.62	2.63	6
King	53033030202	56	2583	2.17	2.17	2.17	5

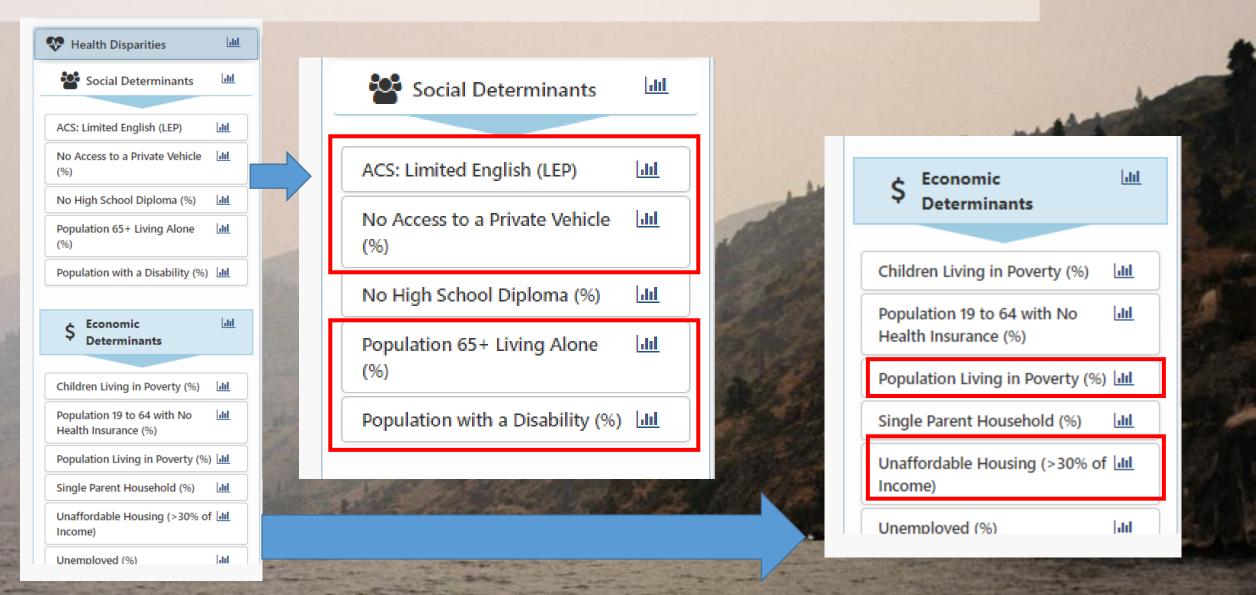
Challenges with Data

 Small census blocks

Several tracts
with no data or
data reported
as "unreliable"

	County Name	Census Tract	# at or Below 125% FPL	Total Population	% 125% FPL	Lower ME	Upper ME	IBL Rank
1	Skagit	53057990100	5	5	100	100	100	10
2	Whitman	53075000100	2302	3023	76.15	67.53	84.77	10
3	Whitman	53075000600	5256	8381	62.71	58.76	66.67	10
4	Whitman	53075000500	690	1103	62.56	50.29	74.82	10
5	King	53033005301	3947	6446	61.23	52.17	70.29	10
6	King	53033005302	119	200	59.5	38.09	80.91	10
7	Spokane	53063003500	1393	2414	57.71	50.16	65.25	10
8	Whatcom	53073001000	2471	4290	57.6	46.07	69.13	10
9	Yakima	53077000100	1081	1898	56.95	48.02	65.89	10

Utilizing Data to Pinpoint Focus Areas



Methods

Health Disparity score: 9 or 10 (EJTF report)

• Intersect:

- 20-Year Forest Health Strategic Plan Planning Areas ('18 – '22)
- 2020 Forest Action Plan Western Priority Landscapes
- Top Communities at Risk for Wildfire Exposure
- Footprints for recent large wildfires



Next Steps: Advising Group or Review Board

- Living, breathing group
- Members serve/are part of the communities we hope to reach
- Provide feedback on
 - Methods
 - Results
 - Additional factors to include or consider



Next Steps: Toolkit

- Co-development (embryonic stages) with Carlos Lugo
- Utilizing City of Seattle model, tweaking for DNR purposes
 - Can be used for new and existing programs

Racial Equity Toolkit



to Assess Policies, Initiatives, Programs, and Budget Issues

The vision of the Seattle Race and Social Justice Initiative is to eliminate racial inequity in the community. To do this requires ending individual racism, institutional racism and structural racism. The Racial Equity Toolkit lays out a process and a set of questions to guide the development, implementation and evaluation of policies, initiatives, programs, and budget issues to address the impacts on racial equity.

When Do I Use This Toolkit?

Early. Apply the toolkit early for alignment with departmental racial equity goals and desired outcomes.

How Do I Use This Toolkit?

With Inclusion. The analysis should be completed by people with different racial perspectives.

Step by step. The Racial Equity Analysis is made up of six steps from beginning to completion:

Step 1. Set Outcomes.

Leadership communicates key community outcomes for racial equity to guide analysis.

Step 2. Involve Stakeholders + Analyze Data.

Gather information from community and staff on how the issue benefits or burdens the community in terms of racial equity.

Step 3. Determine Benefit and/or Burden.

Analyze issue for impacts and alignment with racial equity outcomes.

Step 4. Advance Opportunity or Minimize Harm.

Develop strategies to create greater racial equity or minimize unintended consequences.

Next Steps: Funder Self-check

- How accessible is our grant application?
- How equitable is our funding model?
- What other components of equity are we MISSING or OVERLOOKING in how we fund work?

	LEVEL 1 FUNDER	LEVEL 2 FUNDER	LEVEL 3 FUNDER
5. Funding restrictions	Awards mostly restricted grants	Some restricted, and some unrestricted grants	All grants are unrestricted
6. Budget Testing	Will not fund more than a certain percent of an organization's total budget, usually 10% to 20%	Will fund 20% to 50% of an organization's budget	Will fund 50% or more of a organization's budget or does not do any budget testing
7. Grant Duration	1 year or less	2-4 years	5+ years (ideally 10+ years)
8. Grant Application Process	Requires multiple-page narratives, several attachments, and/or unique outcomes templates. Takes organizations 15 or more hours to complete application	Requires a lot of copying and pasting and a few attachments. 4 to 14 hours to complete application.	Accepts grant proposals written for other foundations, or does their own research and reaches out to organizations to verbally ask clarifying questions. Takes organizations 0 to 3 hours total.
g. Proposal Format	Will only consider proposals in one specific format (typewritten, in English, etc.)	Considers proposals in different formats, but forces everyone to use it, e.g., all must make videos	Considers proposals in varying formats: handwritten, in different languages, videos, etc.
10. Budget Format	Budgets must be completed using funder's own template, requiring conversion of charts of accounts	Accepts whatever budget format the organization already uses	Does not request line-item budgets; focuses on the organization's work and outcomes

Reminder as we move forward....

